
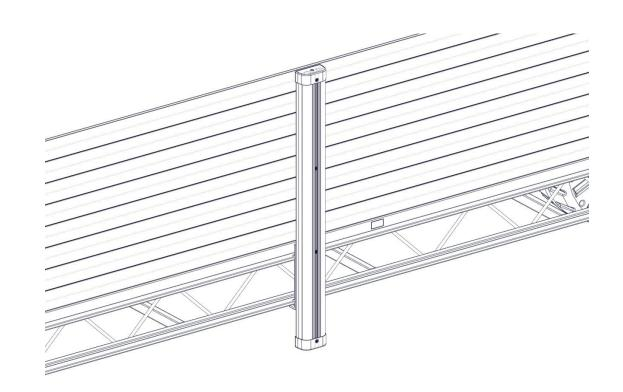
## FLOE QUICK ATTACH ROLL IN 40" WELDED VERTICAL BUMPER



ASSEMBLY INSTRUCTIONS KIT P/N 510-02606-00



## **\*DOCKS AND LEGS NOT INCLUDED**

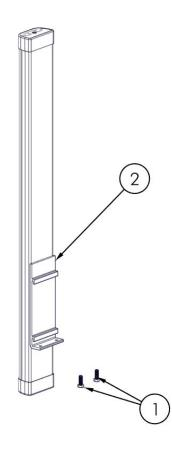
INSTRUCTION P/N: 610-02606-00 RELEASED 6/30/22 TOOLS REQUIRED -9/16" SOCKET/WRENCH -TORQUE WRENCH

© Manufactured by: Floe International Inc. 48473 State Hwy. 65 McGregor, MN 55760 www.floeintl.com

SHEET 1 OF 4

## BILL OF MATERIALS/EXPLODED VIEW

P/N 510-02606-00	BUMPER, 40" WELDED VERT. (GREY) QA ROLL-IN		
NUMBER	<u>PART NUMBER</u>	<u>QTY.</u>	DESCRIPTION
1	001-70105-00	2	HHCS, 3/8-16 X 1″ 18-8 SS
2	110-00288-00	1	ASS'Y, QA ROLL-IN VERT. BUMPER – 40" WELDED



## ASSEMBLY

INSTALL THE BUMPER IN THE DESIRED LOCATION IN THE DOCK SIDE (FIGURE 1.1). INSERT (2) 3/8" X 1" BOLTS INTO THE BOTTOM OF THE BRACKET WELDED TO THE BUMPER (FIGURE 1.2). TORQUE BOLTS TO <u>6 FT-LB MAXIMUM</u> FIGURE 1.3).

