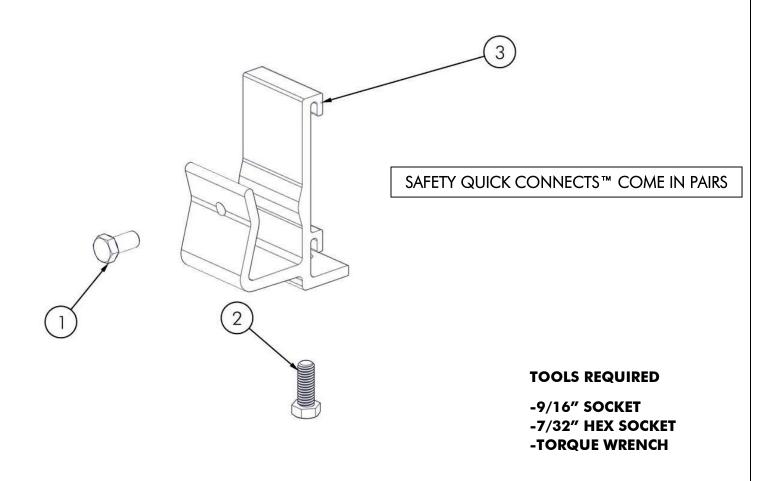
## FLOE QUICK-ATTACH™ SECTIONAL DOCK SAFETY CONNECT BRACKETS

FLOE KIT P/N 510-02581-00 ASSEMBLY INSTRUCTIONS



## **BOM/EXPLODED VIEW**

| P/N 510-02581-00 | KIT, SAFETY QA DOCK CONNECTS (PAIR) |             |   |
|------------------|-------------------------------------|-------------|---|
| <u>Number</u>    | <u>Part Number</u>                  | <u>QTY.</u> | Description                             |
| 1                | 001-70103-00                        | 2           | HHCS, 3/8-16 x 3/4" 18-8 SS             |
| 2                | 001-70105-00                        | 2           | HHCS, 3/8-16 x 1" SS                    |
| 3                | 002-00134-00                        | 2           | BRACKET, QUICK ATT. SCTNL. WEDGE SAFETY |



INSTRUCTION P/N 610-02581-00

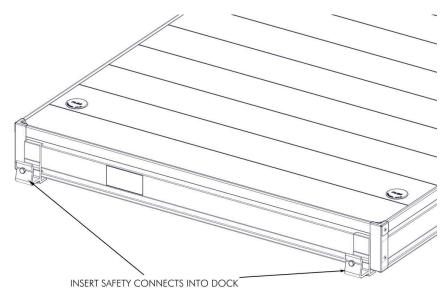
ISSUED: 10/19/20

© Manufactured by: Floe International Inc. 48473 State Hwy. 65 McGregor, MN 55760 www.floeintl.com

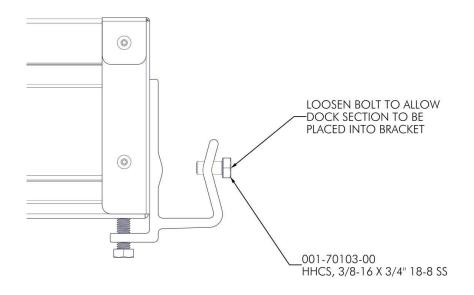
## **INSTALLATION**

## STEP 1

INSERT SAFETY CONNECTS INTO DOCK. SAFETY CONNECTS SHOULD BE SPREAD AS FAR APART AS POSSIBLE.

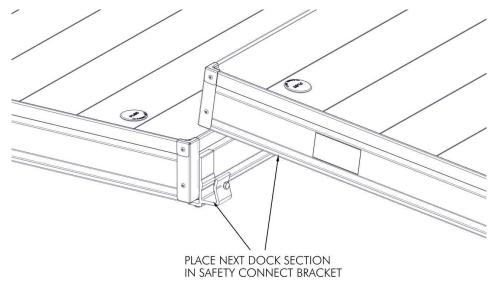


STEP 2
LOOSEN BOLT TO ALLOW DOCK SECTION TO BE PLACED INTO BRACKET.



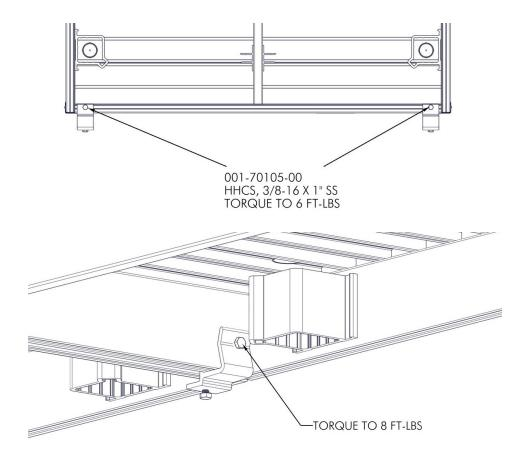
STEP 3





STEP 4

TORQUE BOLTS IN BOTTOM OF BRACKET TO 6 FT-LBS. TORQUE BOLTS IN SIDE OF BRACKET TO 8 FT-LBS.



PAGE 3 OF 4

